



Hand2Note Pro.Tools SNG HYPER 6max

Hand2Note Pro.Tools Professional stats and pop-ups collections

www.Hand2NoteProTools.com

Skype: Hand2Note.ProTools E-mail: protools@hand2noteprotools.com





Contents

Description of Pro.Tools SNG HYPER 6max	3
Composition of the package/collection	4
HUDs: 6max, 3max, Heads-Up	4
Pop-ups: 6max, 3max, Heads-Up	5
HUD on 6max tables	6
Statistics in HUD	7
HUD for players with more than 250 hands	9
HUD for players with more than 1500 hands	10
HUD BBvsSB	11
HUD MAX for players with more than 5000 hands	12
HUD for 3max and Heads-Up	13
Abbreviations in HUDs for 3max and Heads-Up	15
Statistics in pop-ups	16
PreFlop	16
PostFlop	17
General information about block with statistics in the pop-ups	18
Structure of the stats placement	19
Pop-up Showdown	21
Links	2 3
Contacts	23



Description of Pro. Tools SNG HYPER 6max

Package for SNG Hyper Turbo games with with starting stacks 25bb

HUDs: 6max/3max/Heads-Up

(automatic switching HUDs when changing the number of players at the table)

Features in HUDs:

- Positional HUD

<u>Example</u>: Statistics of Steal for the players before of you, statistics of Fold to Steal for the players after you.

- Statistics in the HUD changed to a more accurate with increasing number of hands on your opponent

<u>Example:</u> Steal changed to 1st raise, in the HUD added stats folds 3bet pushes with the current stack size.

- Compact-Big HUD:

6 max HUD: depending on the number of hands in the HUD are used from 15 to 60 stats

(for players with more than 5000 hands: total number of used stats in HUDe more than 110 stats) Full-featured HUDs 3max and Heads-Up: preflop and postflop stats

Pop-ups:

Total and detailed stats, including the actions in different stacks sizes: 2-9bb/9-14bb/14bb+ and/or

2-4bb/4-8bb/8-11bb/11-13bb/13-16bb/16-20bb/20bb+.

(detailed divisions of preflop statistics are used in HUD for players with the amount of hands more than 5000)

Additional Features:

Display range when mouse over on preflop and postflop stats.



Composition of the package/collection

HUDs: 6max, 3max, Heads-Up





HUD 6max

HUD 3max



HUD Head-Up

All HUDs are positional, ie, different HUDs for different positions at the table. HUDs automatically switch depending on your playing position.

Example: when playing Heads-Up when you're on the SB, on your opponent are displayed only stats that that correspond to the game at BB (folds to raise, 3bet, and others.)



Pop-ups: 6max, 3max, Heads-Up

All pop-ups are attached to the stats in the HUDs.

Detailed list of popup: http://hand2noteprotools.com/snghyper



6max





3max Heads-Up



HUD on 6max tables



HUD for players before you (HUD for those who can be preflop raiser / limper)



HUD for players after you (HUD for those who can be caller or make 3bet)



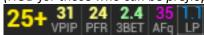


Statistics in HUD



HUD for players before you

(HUD for those who can be preflop raiser / limper)





Stack size vsHero

(Effective stack relative to your stack and the stack of Player)



VPIP

Pop-up PFR



PFR

Pop-up PFR v2



3bet Total





Aggression frequency total

Pop-up Showdown



Limp Total

Pop-up Limp





Number of Hands



Steal

For players on EP and MP positions Pop-up PFR

For players on CO and BTN positions Pop-up CO,BTN vs Blinds



Fold to 3bet Total

For players in position Pop-up Fold 3bet IP

For players out of position Pop-up Fold 3bet OOP



Bet Flop Total / total % of bets on Flop For players in position Pop-up PFR IP

For players out of position Pop-up PFR OOP



Fold Flop Total / total % folds on Flop

For players in position Pop-up PFR IP

For players out of position Pop-up PFR OOP



HUD for players after you

(HUD for those who can be caller or make 3bet)



First line in HUD is the same like for preflop raiser (VPIP/PFR/3bet/Aggression)





Fold to Steal

On positions CO or BTN stat fold: **Blinds fold to Steal CO+BTN** (Pop-up **Blinds vs CO,BTN**)



Cold Call (Call Open)

(Pop-up PFR)



Fold Flop Total

Total % of folds on Flop

(Pop-up PFR IP for players in position or PFR OOP for players out of position)



Bet Flop Total

Total % of bets on Flop

(Pop-up Caller IP for players in position or Caller OOP for players out of position)



Icon for writing notes on opponents and browsing played hands



HUD for players with more than 250 hands

In HUD adds the stats and stats become more accurate.



HUD for players before you



Stat ST (Steal) changed to **1st Raise Total** in current position on table **Under stat**:

Open Push and 1st Raise



Stat Fold to 3bet Total changed to Fold to 3bet IP / Fold to 3bet OOP / Fold to ReSteal

Under stat:

Fold to 3bet Push и Fold to 3bet



Limp Total changed to **Limp in current position**

* Clarification: Fold to 3bet IP = EP+MP vs SB+BB

Fold to 3bet OOP = EP+CO vs MP+BTN Fold to ReSteal = CO+BTN vs SB+BB



HUD for players after you



Under stat:

3bet Total added more accurate stats
3bet Push IP/OOP/ReSteal and 3bet IP/OOP/ReSteal



Fold to Steal Total (FST) changed to **Fold to Steal position vs position** (only for late positions SB+BBvsBTN+CO).

Under stat:

Fold to Steal vs Push and Fold to Steal vs Raise

* Clarification: 3bet IP = SB+BB vs EP+MP

3bet OOP = MP+BTN vs EP+CO ReSteal = SB+BB vs CO+BTN vs



HUD for players with more than 1500 hands



HUD for players before you



Total 1st Raise changed to 1st Raise with current effective stack size vsHero.

Under stat:

Open Push with current effective stack size vsHero

1st Raise with current effective stack size vsHero



Common stat Fold to 3bet IP/OOP/ReSteal changed to Fold to 3bet IP/OOP/ReSteal with current effective stack size vsHero.

Under stat:

Fold to Push with current effective stack size vsHero Fold to 3bet with current effective stack size vsHero



Under Limp stat added Limp with current effective stack size vsHero



HUD for players after you



Fold to Steal changed to Fold to Steal with current effective stack size vsHero

Under stat:

Fold to Steal with current effective stack size vsHero Fold to Steal with current effective stack size vsHero



Under stat:

3bet Push IP/OOP/ReSteal and 3bet IP/OOP/ReSteal with current effective stack size vsHero



CallOpen IP/OOP/ReSteal changed to CallOpen with current effective stack size vsHero



HUD BBvsSB





BB isoRaise Total / BB Raise Total after SB limp (Pop-up BB vsSB)

Stats in HUD after 250 hands





Under stat:

Added more accurate stats **BB isoPush** and **BB isoRaise**

Stats in HUD after 1500 hands





BB isoRaise Total changed to BB isoRaise Total with current effective stack size vsHero

Under stat:

BB isoRaise with current effective stack size vsHero BB isoPush with current effective stack size vsHero

Hand2Note Pro.Tools

Professional stats and pop-ups collections



HUD MAX for players with more than 5000 hands

If there is a large number of hands, you can use the **HUD v2 MAX**, which will use more accurate statistics for the players:

2-4bb/4-8bb/8-11bb/11-13bb/13-16bb/16-20bb/20bb+.

TOTAL	2-4bb	4-8bb	8-11bb	11-13bb	13-16bb	16-20bb	20bb+	СО	2-4bb	4-8bb	8-11bb	11-13bb	13-16bb	16-20bb	20bb+
Limp	6.5	0.3	0.1	0.4	1.9	0.8	0.9	Limp	6.2	0	0	0	1.4	0.7	0.5
OpenPush	40	41	28	17	3.3	0.3	0	OpenPush	44	38	27	15	4.3	0.7	0
Raise 1st	0	0	1.5	6.2	14	16	22	Raise 1st	0	0	2.1	7	14	24	24
minRaise	0	0	1.5	6.2	13	16	21	minRaise	0	0	2.1	7	14	24	24
3x raise	0	0	0	0	0	0	0	3x raise	0	0	0	0	0	0	0
EP	2-4bb	4-8bb	8-11bb	11-13bb	13-16bb	16-20bb	20bb+	BTN	2-4bb	4-8bb	8-11bb	11-13bb	13-16bb	16-20bb	20bb+
Limp	010	0	0	0	0	0	0	Limp	2.1	0	0	0	0.8	2	0
OpenPush	5010	31	23	16	1.4	0	0	OpenPush	39	37	34	24	4.7	0	0
Raise 1st	06	0	0	2.9	9.4	9.9	17	Raise 1st	0	0	2.4	10	27	33	36
minRaise	06	0	0	2.9	9.4	9.9	17	minRaise	0	0	2.4	10	27	33	36
3x raise	02	0	0	0	0	0	0	3x raise	0	0	0	0	0	0	0
MP	2-4bb	4-8bb	8-11bb	11-13bb	13-16bb	16-20bb	20bb+	SB	2-4bb	4-8bb	8-11bb	11-13bb	13-16bb	16-20bb	20bb+
Limp	13	0.6	0	0	0	0	0	Limp	5.6	1.5	2	7.1	32	2512	5413
OpenPush	18	40	21	13	1.9	0	0	OpenPush	75	74	49	32	12	8.312	013
Raise 1st	0	0	0.9	5.7	11	13	22	Raise 1st	015	0	0	0	10	8.312	7.713
minRaise	0	0	0.9	5.7	11	13	22	minRaise	015	0	0	0	0	012	013
3x raise	013	0	0	0	0	0	0	3x raise	07	0	0	0	0	012	013

For players with more than 5000 hands in HUDs displays stats with this step.





HUD for 3max and Heads-Up

Special HUD for 3max and Heads-Up games (Different HUD for BTN, SB and BB positions)



3max Examples of placing HUD at the table.

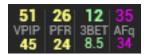




HUD for players with total number of hands up to 1500



Clarification: on 3max table statistics are displayed in HUD which are corresponds to 3max, so in the HUD the second line under VPIP added stats from 6max, allowing better tracking of game dynamics when low number of players at the table.





- 51 VPIP 3max (top line stats for 3max)
- 45 VPIP 6max (bottom line for stats 6max)

HUD for players with total number of hands from 1500





Abbreviations in HUDs for 3max and Heads-Up



HUD for player before you

OS Open Shove / All-in

1st Raise

minR Min Raise (2bb Raise)

3xR 3x Raise (3bb Raise)

F3P Fold to 3bet Push
(Fold vs All-in/Shove)

F3B Fold to 3bet

Limp

TOT Total stats L/F Limp/Fold L/C Limp/Call

L/P Limp/Push (All-in/Shove)



HUD for player after you

FvP Fold to Push / Fold to All-in

FvR Fold to Raise

FmR Fold to minRaise (2bb raise)
F3xR Fold to 3x Raise (3bb raise)

CL Call

OS Open Shove / 3bet Push / 3bet all-in

3B 3bet

vLimp vs LimpX Check

OS Open Shove/All-in

ISO Isolate Raise (Raise after Limp)



Statistics in pop-ups

BB vs SB									
vs SB Raise	TOT		2-9bb	9-14bb	14bb+	PostFlop BB	Flop	Turn	River
Fold to Push	77	Fold to Push	5812	8614	1004	fold to cbet	449	502	
Fold to Raise	59	Fold to Steal	502	605	60	raise	229	502	
Fold minRaise	50	Fold minRaise	1001	605	45	MissedCbet	Bet 3street	Bet 2street	Bet River
Fold 3bbRaise	504	Fold 3bbRaise	01		673		5010	1001	
Call Steal	28	Call Steal	02	205	29				
		3bet Push	502	205	3.2				
3bet Push	5.8	3bet	02	05	8.1	aft check Flo	р	Turn	
3bet	7.2					vsDelayCbet	fold	333	
Fold to 4bet							bet	02	
vs SB-Limp	TOT		2-9bb	9-14bb	14bb+	aft Check	Flop	Turn	River
Push	08	Push			08	fold to Bet	502	01	
Raise	628	Raise			628	raise	02	1001	
BB Fold:		Fold vs Push							
vsLimp Push		Fold vs Raise			1001	aft Raise	Flop	Turn	River
vsLimp Raise	1001					BB Cbet	502	1001	
						fold to ch/r			

PreFlop

vs SB Raise	TOT
Fold to Push	77
Fold to Raise	59
Fold minRaise	50
Fold 3bbRaise	504
Call Steal	28
,	
3bet Push	5.8
3bet	7.2
Fold to 4bet	

Fold minRaise: Fold to 2bb Raise Call Steal: CallOpen BBvsSB)

Clarification: Raises and Pushes (All-ins) are divided

	2-9bb	9-14bb	14bb+
Fold to Push	58 12	8614	1004
Fold to Steal	502	605	60
Fold minRaise	1001	605	45
Fold 3bbRaise	01		673
Call Steal	02	205	29
3bet Push	502	205	3.2
3bet	02	05	8.1

Detailed statistics of folds and calls depending of the stack size

Clarification: This division of the stacksize has been obtained on the basis of research tournaments with starting stacks of 25bb



PostFlop

Second Flop Turn River TOT vs EP vs MP vs C
May
Solution
Solution
vsMissed Chee Bet 3street Bet 2street Bet street Bet street Bet street Bet street Bets \$2 39 30 <th< td=""></th<>
vsMissed Cbet Bet street Bet view for 3 cm and street TOTAL IP/OOP United to the control of street United to the control of street TOTAL IP/OOP
Secondary Seco
ST3
Ch turn
Fold to ch
Chetwide Flop Turn River Flop Turn Flop Flop Turn River Flop Turn Flop Flop
Fold river Fold to ch/r Fold to ch/r Fold to ch/r Fold AKC Fold
Solid to ch/r Solid to chir Solid to chi
Solid to ch/r Solid Soli
Aft check Flop
AFKQJ
VasDelayedCbet
Paired 676
Second S
Anticheck Flop
Aft check Flop
And the check Flop
Aft check Flop Det Caller bet Caller check Turn CallCbet
Det Caller
Det Caller
Act Check Turn River Flop Turn River Flop Turn River Flog Turn River TOTAL P/OOP Flog Turn River Flod Flog Turn River Flog Turn Flog Turn Flog Flog Turn Fl
Aft check Turn
aft check Turn
Flop
Section Sect
aft check Turn River (+check Flop) fold raise bet
aft check Turn
Second S
raise bet 02 WTSD 30 WonSD 54 WonSDbig 57
Bet 02 WTSD 30 WonSD 54 WonSDbig 57 Flop Turn River TOTAL IP/OOP
Second S
Second Price Seco
Second Price Seco
Second Price Seco
raise wsd 67
Second Price Seco
See
Second Price Seco
DOP
Cbet
Cbet
cbet/fold + fold T 676 Bets/Fold Raises 50 229 03 cbet/3bet 333 cbet fold cbet fold Flop Folds Turn Folds Turn Fold Filop Fold Filop Fol
+ fold T
Folds 57 48 66 66 66 66 66 66
cbet/3bet 333 cbet fold Flop Turn River aft check Flop Turn River 30-50% 754 ch/fold T 65-85% 1001 ch/raise 07 119 01 A-high 789 754 1001 Delayed Cbet Turn A-high 789 754 1001 aft check Flop Cbet 01 Cbet in OC 03 01 paired 717 1001 ch/fold Cbet in OC 03 01 paired ch/fold paired ch/fold R <
Cobet fold Flop Turn River
aft check Flop Turn River 30-50% 754 ch/fold 867 7010 1001 50-65% 1001 + fold R + fold R ch/raise 07 119 01 A-high 789 754 1001 Paired 717 1001 <td< td=""></td<>
Ch/fold
Ch/fold
+ fold T
+ fold R
Boards Flop Turn River
A-high 789 754 1001 717 1001 718 719
Paired 717 1001
Paired 717 1001
Delayed Cbet
aft check Flop Cbet 01 OverCards Turn OC River OC ch/fold ch/fold R ch/fold R aft check Flop Turn Cbet 502 cbet/fold cbet/fold ch/fold ch/fold ch/fold ch/fold ch/fold ch/fold ch/fold ch/fold
+ bet R
Ch/fold
Ch/fold
Ch/fold R
Fold raise
+fold R Cbet 502 Cbet/fold Cbet/fold
+fold R Cbet 502 Cbet/fold Cbet/fold
aft check Flop Turn cbet/fold vs BET fold + fold R + fold T
vs BET fold + fold R + fold T
+ fold T
aft check Turn River agg 5.1 3.3 2.5
(+Cbet Flop) bet 02 agg % 50 38 22
fold
WTSD 30
aft check Turn River WonSD 54
(+check Flop) bet 01 WonSDbig 57
fold raise
4-14 El. 7 51
fold Flop Turn River
·
fold Flop Turn River raise wsd 67 0 c/raise wsd 100

Clarification: circled stats reflect action on next streets. Stats in the circled blocks are read from top to bottom.

Hand2Note Pro.Tools

Professional stats and pop-ups collections



General information about block with statistics in the pop-ups

Main stats in pop-up are Heads-UP, ie 1vs1 on Flop Separate block for a multiway pots (MultiWay).

Stats for boards and action with OverCards on Turn and River.



Stats for fold with different betsizes for Callers and Stats for folds to raises with different betsizes for PreFlop Raiser.

fold cbet	Flop	Turn	River	cbet fold	Flop	Turn	River
30-50%	43	1001		30-50%	754		
50-65%	437	673		50-65%	1001		
65-85%				65-85%	01		
	Calla					ED	

Stats with general information about Bets, Raises and Folds.

TOTAL IP/	OOP		
Bets	52	39	39
Bets/Fold	50	229	03
Raises	13	21	21
Folds	57	48	66

Information about Aggression and wins at showdown with raises and check/raises. (Same information are in Pop-up Showdown)

	Flop	Turn	River
agg	5.1	3.3	2.5
agg %	50	38	22
	WTSD	30	
	WonSD	54	
	WonSDbig	57	
	Flop	Turn	River
raise wsd	67	0	
c/raise wsd	100		



Structure of the stats placement

Pop-up Caller IP

IP	Flop	Turn	River
fold Cbet	35	405	
raise cbet	25	405	
+ bet	502		

raise cbet	25	$\overline{}$
+ bet	502	

Raise cbet = Raise cbet on Flop
+ Bet = Bet on Turn after Raise on Flop

vsMissed Cbet Bet 3street Bet 2street Bet river 56 1003 01 673 - - ch turn +fold river 01

Bet vsMissed Cbet
Bet 3street = Bet Flop +Turn+River



Bet 2street





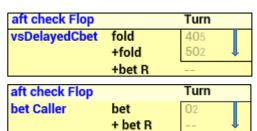
Bets of Caller, when Preflop Raiser made check/call Bet Flop Bet Flop / Bet Turn

Bet Flop / Bet Turn / Bet River

Call Flop / Bet Turn
Call Flop / Bet Turn / Bet River

Fold of Caller on River after one bet on Flop Bet Flop / Check Turn / Fold River

Aft check Flop vs Delayed Cbet Bet



Check Flop / Fold Turn
Check Flop / Call Turn / Fold River
Check Flop / Call Turn / Bet River


Check Flop / Bet Turn
Check Flop / Bet Turn / Bet River

Clarification:

+Fold and +Bet action on the next street



Pop-up PFR OOP



Statistics of preflop raiser actions out of position



aft check Turn		River
(+Cbet Flop)	bet	02
	fold	
aft check Turn		River
(+check Flop)	bet	01
	fold raise	

Check-Fold Flop/ Check-Call Flop/ Check-Fold Turn

Aft check Turn (+Cbet Fop)
Cbet Flop / Check Turn

Aft check Turn (+check Fop) Check Flop / Check Turn



Pop-up Showdown

Total hands	15k									
WTSD	30									
WWSF	47									
WonSD	54									
WonSDbig	57									
	Elon	Turn	River							
raise wsd	67	0	nivei							
		•								
c/raise wsd	100									
TOTAL	IP		00P		Playe	r's Folds	vs Fol	ds EV=0		
River	Bet&	Win%	Bet&\	Win%	Fold v	s bet	IP	00P		
Total	100		57		10%-3	30%				
10%-30%					30%-	50%	16	16		
30%-50%	100		50		50%-0	55%	40			
50%-65%	100		67		65%-8	35%	54			
65%-85%							'			
85%+										
% Correct										
				0. 01-1	CO	% Stat	BTN	% Stat	SB	% Stat
OpenPush	EP	% Stat	MP	% Stat	00	∕o Stat				
OpenPush 2-9bb	EP 6414		MP 5315	% Stat	6715	27	48	50	85 13	50
		25		24					8513 65	50 48

Stats popup bet sizing can detect value bets and predisposition to fold at certain betsizes.

Revealing bet size of value bets

TOTAL	IP	00P
River	Bet&Win%	Bet&Win%
Total	100	57
10%-30%		
30%-50%	100	50
50%-65%	100	67
65%-85%		
85%+		

River: Preflop raiser and Caller in single raised pots in position and out of position.

Total: common statistics of winning at showdown with bets on river.

30%-50%: betsize on river from 30% to 50% of pot.

50%: percentage of situations in which the pre-flop raiser bet from 30% to 50% of pot and win.

pink stats – showdown wins or percentage of successful value-bets

The <u>lower the percentage</u> of showdown wins using the given sizing, the <u>more the bluffs</u>, and vice versa – the <u>higher the percentage</u> of wins, the <u>more value-bets</u>.

Clarification: **Bet & Win%** situation when preflop raiser of caller bet on river with current betsize and <u>there were no raises</u> in Flop or Turn.

Hand2Note Pro.Tools

Professional stats and pop-ups collections



Choosing bets for bluffs and value

Player's Folds vs Folds EV=0				
Fold vs bet	IP	00P		
10%-40%	13	-4		
40%-60%	34	18		
60%-75%	24	26		
75%-100%	27	14		

An example of a similar popup

Player's Fold vs Fold EV=0: These stats show how your opponent fold in position or out of position differs from the fold with EV = 0

(stat is the difference between the current and a fold opponent with a fold EV=0)

Clarification: Plus - fold, Minus - doesn't fold

26% - player out of position folds 26% more frequently on bets 60%-75% of pot -4% - player out of position folds 4% less frequently on bets 10%-40% of pot

Folds when EV=0:

bet 40% => Fold to bet29%

bet 60% => Fold to bet 38%

bet 750% => Fold to bet 43%

bet 100% => Fold to bet 50%

GamePlay Analysis: correct pushes with different stacks

% Correct		
OpenPush	EP	% Stat
2-9bb	64 14	25
9-14bb	1006	6.4
14bb+	502	0.3

% Correct: Statistics of correct pushes with different effective stack sizes (Ranges were calculated based on the balanced NASH charts)

EP: Position

64%: Percentage of correct pushes with stacksize 9bb 100%: Percentage of correct pushes with stacksize 9bb 50%: Percentage of correct pushes with stacksize 25bb

Clarification: 6414:"14" number near stat: samples

% Stat: Range of Push in different stack sizes (These stats are also in PFR popup)

25%: Range of Push with StackSize 2-9bb **6.4%:** Range of Push with StackSize 9-14bb **0.3%:** Range of Push with StackSize 14bb+

Clarification: it is recommended to use the stats of correct push for common analysis and player should have 10k hands.



Links

Site: www.hand2noteprotools.com

Download package /Update:

http://hand2noteprotools.com/index.php?route=account/download

Help/Instructions:

http://hand2noteprotools.com/helpdesk

Ask question (Web form):

http://hand2noteprotools.com/index.php?route=information/contact

YouTube Channel: https://www.youtube.com/channel/UCKBTDLVbluTEg2HEo8CqHlw

Contacts

e-mail: protools@hand2noteprotools.com

skype: Hand2Note.ProTools